Chapter - 14 Electric Current and Its Effects

Multiple Choice Questions

1. When an electric current flows through a copper wire AB as shown in Figure 14.1, the wire

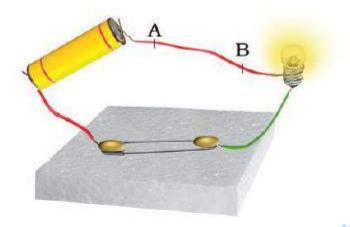


Fig. 14.1

- (a) deflects a magnetic needle placed near it.
- (b) becomes red hot.
- (c) gives electric shock.
- (d) behaves like a fuse.

Soln:

Answer is (a) deflects a magnetic needle placed near it.

Explanation:

A current carrying wire acts as a magnet with a magnetic field around it, the strength of which depends upon the amount of current passing through it.

- 2. Choose the statement which is not correct in the case of an electric fuse.
- (a) Fuses are inserted in electric circuits of all buildings.
- (b) There is a maximum limit on the current which can safely flow through the electric circuits.
- (c) There is a minimum limit on the current which can safely flow in the electric circuits.
- (d) If a proper fuse is inserted in a circuit it will blow off if current exceeds the safe limit.

Soln:

Answer is (c) There is a minimum limit on the current which can safely flow in the electric circuits.

Explanation:

In case of electric fuse, there is only a maximum limit on the current which can safely flow in the electric circuits.

- 3. Three bulbs A, B, C are connected in a circuit as shown in Figure 14.2. When the switch is 'ON'
- (a) bulb C will glow first.
- (b) bulb B and C will glow simulaneously and bulb A will glow after some time.
- (c) all the bulbs A,B and C will glow at the same time.
- (d) the bulbs will glow in the order A, B and C.



Soln:

Answer is (c) all the bulbs A,B and C will glow at the same time.

Explanation:

All the bulbs will glow simultaneously as there is no lag time in the flow of current through the circuit.

- 4. When a switch is in OFF position,
 (i) circuit starting from the positive terminal of the cell stops at the switch.
 (ii) circuit is open.
 (iii) no current flows through it.
 (iv) current flows after some time. Choose the combination of correct answer from the following.
 (a) all are correct
 (b) (ii) and (iii) are correct
- (c) only (iv) is correct
- (d) only (i) and (ii) are correct

Soln:

Answer is (b) (ii) and (iii) are correct

Explanation:

When switch is off, circuit will be incomplete hence it is open and no current flows through it.

- 5. Which of the following precautions need not be taken while using electric gadgets/appliances/circuit?
- (a) We should never touch a lighted electric bulb connected to the mains.
- (b) We should never experiment with the electric supply from the mains or a generator or an inverter.
- (c) We should never use just any wire or strip of metal in place of a fuse.
- (d) We should never turn the switch in ON position.

Soln:

Answer is (d) We should never turn the switch in ON position.

Explanation:

To use an electric gadgets/appliances/circuit witch should be turned on, hence statement d) is wrong.

Very Short Answer Questions

6. Which property of a conducting wire is utilised in making electric fuse?

Soln:

Low melting point of wire is utilized in making electric fuse.

7. Name the device used these days in place of electric fuses in electrical circuits.

Soln:

Miniature Circuit Breaker (MCB).

8. Fill in the blanks: (i) Our body is a of electricity. (ii) An electric cell produces electricity from the in it. (iii) In an electric circuit a fuse is a to prevent possible fire. (iv) A combination of two or more cells is called a
Soln:
 (i) Our body is a <u>conductor</u> of electricity. (ii) An electric cell produces electricity from the <u>Chemicals stored</u> in it. (iii) In an electric circuit a fuse is a <u>Safety device</u> to prevent possible fire. (iv) A combination of two or more cells is called a <u>switch</u>.
9. Unscramble the following words: (i) TBTAYER (ii) SFEU (iii) HTRCO (iv) HICWTS Soln: (i) Battery (ii) Fuse (iii) Torch (iv) Switch 10. Paheli does not have a night lamp in her room. She covered the bulb of her room with a towel in the night to get dim light. Has she taken the right step? Give one reason to justify your answer.
Soln:
(i) Battery (ii) Fuse (iii) Torch (iv) Switch
10. Paheli does not have a night lamp in her room. She covered the bulb of her room with a towel in the night to get dim light. Has she taken the right step? Give one reason to justify your answer.
Soln:
No, Steps taken by Paheli are wrong as towel may get burned due to heat produced by the bulb and also glowing bulb unnecessarily will waste the energy.
11. Why are compact fluorescent lamps (CFLs) preferred over electric bulbs?
Soln:
$Compact \ fluorescent \ lamps \ (CFLs) \ preferred \ over \ electric \ bulbs \ because \ CFL'S \ consume \ less \ energy \ and \ they \ will \ not \ waste \ the \ energy \ in \ the \ form \ of \ heat.$
12. Why is an electric fuse required in all electrical appliances?
Soln:
Electric fuse is required for it acts as safety device and it checks excessive current flow.

Short Answer Questions

13. Can we use the same fuse in a geyser and a television set? Explain.

Soln:

No, we cannot use the same fuse in a geyser and a television because a geyser and a television set require different amount of current. Therefore the fuse used in these will be of different ratings.

14. Name two electric devices for each where (i) heating effect of current is used and (ii) magnetic effect of current is used.

Soln:

Heating effect – Geyser, room heater.

Magnetic effect – Electric bell, Cranes to lift magnetic material.

15. Why do we cover plug pin holes which are within the reach of children with cellotape or a plastic cover when not in use?

Soln:

Because, the child may put his/her fingers into the socket which results in electric shock which may be fatal.

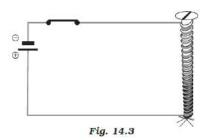
16. Boojho made an electromagnet by winding 50 turns of wire over an iron screw. Paheli also made an electromagnet by winding 100 turns over a similar iron screw. Which electro magnet will attract more pins? Give reason.

Soln:

Paheli's electromagnet will attract more pins as it has more number of turns of wire on it and thus a stronger electromagnet.

Long Answer Questions

17. Your teacher has shown you the following activity.



Activity: Teacher has wound a long insulated piece of wire around an iron nail in the form of a coil. Free ends of the wire are connected to a cell through a switch as shown in the Figure 14.3. The current is switched on and some pins are placed near the ends of the nail.

Write down any three questions that come to your mind about this activity.

Soln:

- (i) Why does the nail attract the pins?
- (ii) What will happen if we connect more cells in the circuit?
- (iii) What will happen if we use some other material like a straw in place of the nail?
- (i) Why does the nail attract the pins?
- (ii) What will happen if we connect more cells in the circuit?
- (iii) What will happen if we use some other material like a straw in place of the nail?
- (iv) What will happen if we wrap the wire on the nail more tightly?
- 18. Paheli took a wire of length 10 cm. Boojho took a wire of 5 cm of the same material and thickness. Both of them connected the wires as shown in the circuit given in Figure 14.4. The current flowing in both the circuits is the same.
 - (i) Will the heat produced in both the cases be equal? Explain.
 - (ii) Will the heat produced be the same if the wires taken by them are of equal lengths but of different thickness? Explain.

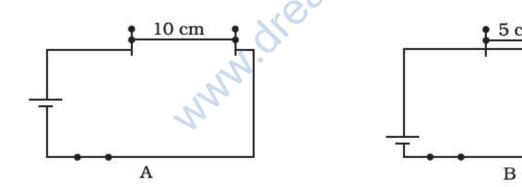


Fig. 14.4

Soln:

- i) No, the amount of heat produced in both the cases will not be equal because length of the wire decides amount of heat produced in a wire
- (ii) No, Thickness of the wire decides the amount of heat produced by the wire.

19. How does the magnetic effect of electric current help in the working of an electric bell? Explain with the help of a diagram.

Soln:

Electric bell consists of a coil of wire wound on an iron piece. The coil acts as an electromagnet. An iron strip with a hammer at one end is kept close to the electromagnet. There is a contact screw near the iron strip. When the iron strip is in contact with the screw, the current flows through the coil which becomes an electromagnet. It, then, pulls the iron strip. In the process, the hammer at the end of the strip strikes the gong of the bell to produce a sound.



20. Draw the symbols of the following circuit components.

- (i) electric cell
- (ii) switch in off position
- (iii) electric bulb
- (iv) battery

Soln: